

The UITN is supported by cooperative agreements from the National Institute of Diabetes and Digestive and Kidney Diseases (NIDDK) in collaboration with the National Institute of Child Health and Human Development (NICHD)

F327:	F327: 2 AND 6 WEEK PATIENT SURVEY 04/21/06 (A)					
SECTION A: GE	ENERAL STUDY INFORMATION FOR OFFICE USE ONLY:					
A1. STUDY ID#: LABEL	<b>A2.</b> VISIT # F/U 2 Weeks TF2W F/U 6 Weeks TF6W					
A3. DATE FORM DISTRIBUTED://	A4. STUDY STAFF INITIALS:					
A5. MODE: SELF-ADMINISTERED1	A6. WHICH VERSION OF THIS FORM WAS USED? ENGLISH 1					
INTERVIEWER-ADMINISTERED2	SPANISH 2					
VICIN	Cumulative Cumulative					
VISIT F	Frequency         Percent           586         50.00         586         50.00					
TF6W	586 50.00 1172 100.00					

**Introduction:** Thank you for agreeing to participate in the TOMUS study.

INT MODE

Frequency

1160

12

We will ask you to complete a survey like this one at several time points in the study. This survey is called the 2 and 6 Week Patient Survey and is completed at these two study visits. The survey contains questions about your quality of life and your capabilities to perform routine daily living activities.

Percent

98.98

1.02

Cumulative

Frequency

1160

1172

Cumulative

Percent

98.98

100.00


As with all of the information we collect for this research study, all of your responses are completely confidential. Your responses are never linked with your name and your name never appears on any of the research documents. Providing this information will <u>not</u> affect any of your services, benefits, or eligibility for coverage.

F327 codebook

## This survey should take about 10 minutes to complete. Ideally, you will be able to complete the entire survey in one sitting.

There are two (2) parts to the 2 and 6 Week Patient Survey. Please read the instructions at the start of each section carefully before you begin each new section.

Try to answer every item, but do not dwell too long on any one question. We want <u>your</u> answers, so please complete the questionnaire on your own. After you have completed the Survey, please check to make sure you have not missed any items. If you have any questions about any of these items, please call me:

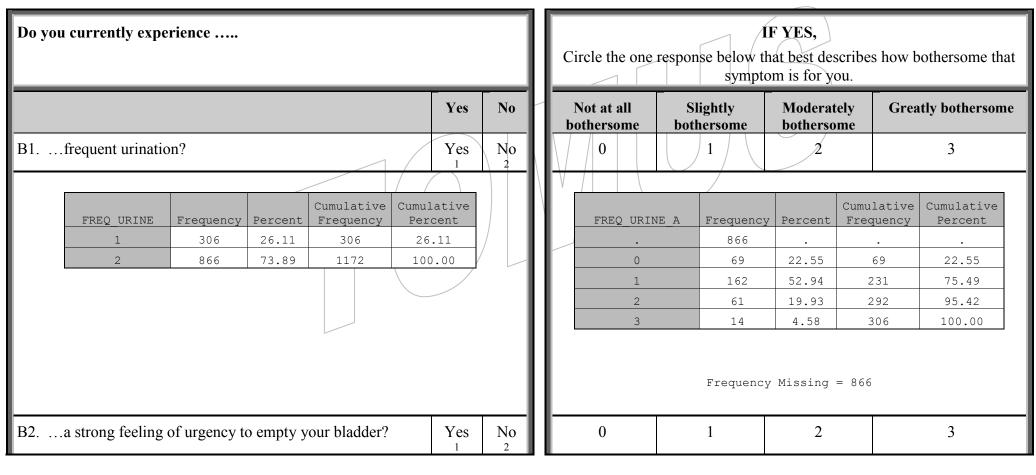


F327 codebook

## **Section B: Quality of Life, Part I**

These questions deal specifically with your accidental urine loss and / or prolapse. The symptoms in this section have been described by women who experience accidental urine loss and/or prolapse. Please indicate which symptoms you are now experiencing, and how bothersome they are for you. Be sure to circle an answer for all items.

**GENERAL INSTRUCTIONS**: Please read the first column of symptoms and circle "Yes" or "No" for each symptom. Then, for each question marked by a "Yes" answer, work across the page and tell us how bothersome that symptom is for you currently.



	URGENCY	Frequency	Percent	Cumulative Frequency	Cumulative Percent		Ш	URGENCY_A	Frequency	Percent	Cumulative Frequency	Cumulative Percent
	1	341	29.10	341	29.10		ш		833	•	•	
	2	831	70.90	1172	100.00		ш	0	53	15.63	53	15.63
							ш	1	182	53.69	235	69.32
							ш	2	81	23.89	316	93.22
							ш	3	23	6.78	339	100.00
									Frequenc	y Missing	j = 833	
3τ	ırine leakage r	elated to the	feeling o	f urgency?	Ye 1	s No		0	1	2		3
Ī				Cumulative	Cumulative		$\mathbb{N} $				Cumulative	
	URGE LEAK	Frequency	Percent					URGE LEAK A	Frequency	Percent		
	URGE_LEAK	Frequency 2	Percent					URGE LEAK A	Frequency 914	y Percent		
-	URGE LEAK  . 1		Percent	t Frequency				URGE LEAK A  O		Percent	Frequency	
-		2		Frequency . 259	Percent				914		Frequency	Percent
	. 1	2 259	22.14	Frequency . 259	Percent			. 0	914	10.85	Frequency . 28	Percent
	. 1	2 259	22.14	Frequency . 259	Percent			0 1	914 28 117	10.85 45.35	28 145	Percent
	. 1	2 259 911	22.14	259 1170	Percent			0 1 2	914 28 117 67 46	10.85 45.35 25.97	28 145 212 258	Percent

				Cumulative	Cumulative		Ш				Cumulative	Cumulative
	ACTV_LEAK	Frequency	Percent	Frequency	Percent		ш	ACTV_LEAK_A	Frequency	Percent	Frequency	Percent
	•	1		•	•		ш	•	1004	•	•	•
	1	169	14.43	169	14.43		ш	0	22	13.10	22	13.10
	2	1002	85.57	1171	100.00		ш	1	80	47.62	102	60.71
							ш	2	39	23.21	141	83.93
							ш	3	27	16.07	168	100.00
		Frequer	ncy Missi	ng = 1			Ш		Frequency	Missing	= 1004	
B5g	eneral urine lea	akage <b>not</b> rel	lated to ur	gency or acti	ivity? Yes	No 2		0	1	2/		3
	GEN LEAK	Frequency	Percent	Cumulative Frequency	Cumulative Percent		$\ \cdot\ ^{\vee}$	GEN LEAK A	Frequency	Percent	Cumulative Frequency	Cumulative Percent
		3					Ш		1065			
	1	107	9.15	107	9.15		ш.	0	11	10.28	11	10.28
	2	1062	90.85	1169	100.00			1	43	40.19	54	50.47
		1	"1				ш	2	22	20.56	76	71.03
							ш	3	31	28.97	107	100.00
		Frequer	ncy Missi	ng = 3					Frequency	Missing	= 1065	
В6	small amounts	of urine leak	kage (that	is, drops)?	Yes	No	Ш	0	1	2		3

SMALL_LEAK	Frequency	Percent	Cumulative Frequency	Cumulative Percent	- 11	SMALL_LEAK_A	Fr
1	377	32.17	377	32.17	- 11		
2	795	67.83	1172	100.00	- 11	0	
		·			ш	1	
					- 11	2	
					- 11	3	
							Fr
large amounts o	of urine leaka	ge?		Yes	No	0	1

						\
LARGE_LEAK	Frequency	Percent	Cumulative Frequency		lative cent	
1	63	5.38	63	5.	. 38	
2	1109	94.62	1172	100	0.00	/
nighttime urinati	on?				Yes	No 2


B8.

Ι,								
	SMAI	LL_LE <i>A</i>	AK_A	Frequency	Percent	Cumulative Frequency	Cumulative Percent	
				798				
		0		94	25.13	94	25.13	
		1		219	58.56	313	83.69	
		2		39	10.43	352	94.12	
		3		22	5.88	374	100.00	
				Frequency	Missing	= 798		
_								
	0			1	2		3	
$V_{\perp}$								
	LARO	GE_LE <i>I</i>	AK_A	Frequency	Percent	Cumulative Frequency	Cumulative Percent	
				1109		•	•	
		1		4	6.35	4	6.35	
		2		19	30.16	23	36.51	
		3		40	63.49	63	100.00	
	Frequency Missing = 1109							
I .	0			1	2		3	Ī

	_			Cumulative
NITE_LEAK	Frequency	Percent	Frequency	Percent
1	490	41.81	490	41.81
2	682	58.19	1172	100.00

NITE_LEAK_A	Frequency	Percent	Cumulative Frequency	Cumulative Percent
	682	•	•	
0	179	36.53	179	36.53
1	208	42.45	387	78.98
2	66	13.47	453	92.45
3	37	7.55	490	100.00

Frequency Missing = 682



## Do you currently experience .....

	Yes	No
B9bedwetting?	Yes	No 2

BED_WET	Frequency	Percent	Cumulative Frequency	Cumulative Percent
	1		•	•
1	14	1.20	14	1.20
2	1157	98.80	1171	100.00



B10.	difficulty emptying your bladder?	Yes	
		1	

## IF YES,

Circle the one response below that best describes how bothersome that symptom is for you.

Not at all bothersome	Slightly bothersome	Moderately bothersome	Greatly bothersome
0	1	2	3

BED_WET_A	Frequency	Percent	Cumulative Frequency	Cumulative Percent
·	1158		•	
0	1	7.14	1	7.14
1	2	14.29	3	21.43
2	2	14.29	5	35.71
3	9	64.29	14	100.00

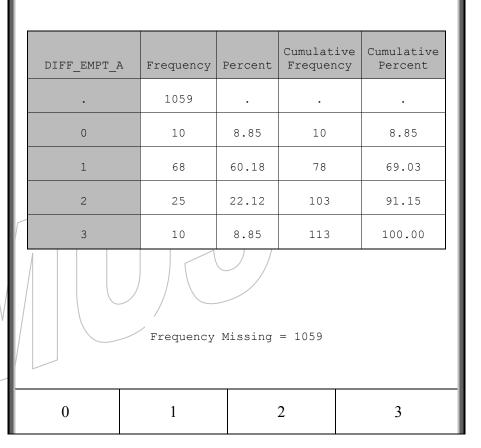
Frequency Missing = 1158

0	1	2	3

F327 codebook Page 4 of 6

 $\underset{2}{\text{No}}$ 

B11. ...a feeling of incomplete bladder emptying?

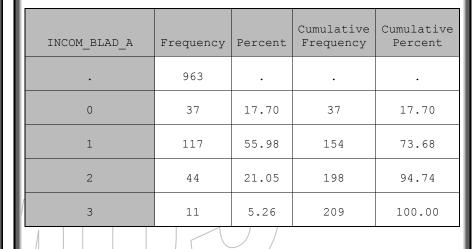


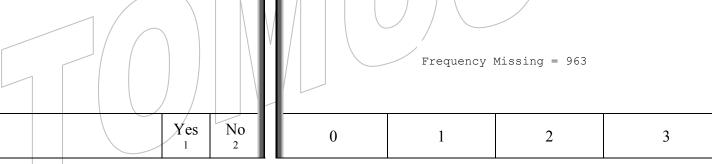
F327 codebook Page 4 of 6

Yes

No

INCOM_BLAD	Frequency	Percent	Cumulative Frequency	Cumulative Percent
1	212	18.09	212	18.09
2	960	81.91	1172	100.00
	l	l		





B12. ...lower abdominal pressure?

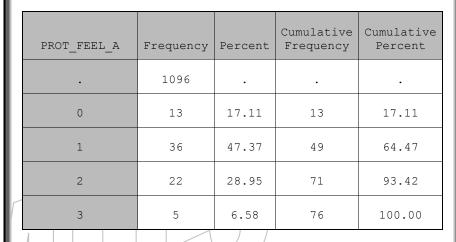
							ı					
	ABD_PRESS	Frequency	Percent	Cumulative Frequency	Cumulative Percent		ı	ABD_PRESS_A	Frequency	Percent	Cumulative Frequency	Cumulative Percent
	1	163	13.91	163	13.91		ı	TIBD_INDOS_II	rrequeriey		rrequeriey	rereene
	2	1009	86.09	1172	100.00		ı	•	1010	•	•	
					L		ı	0	10	6.17	10	6.17
							ı	1	105	64.81	115	70.99
							ı	2	32	19.75	147	90.74
								3	15	9.26	162	100.00
										Missing	= 1010	
B13	pain when uri	nating?			Yes	No 2		0	1		2	3
					•			•		•	•	

PAIN_URIN	Frequency	Percent	Cumulative Frequency	Cumulative Percent	Ш	DATM HDIN A	D	Dancast	Cumulative	Cumulat
	1				ш	PAIN_URIN_A	Frequency	Percent	Frequency	Perce
1	44	3.76	44	3.76	ш		1128	•	•	•
2	1127	96.24	1171	100.00	ш	0	4	9.09	4	9.09
					ш	1	23	52.27	27	61.3
	Enomio	ency Miss	ina = 1	Ш	2	14	31.82	41	93.1	
	rreque	incy Miss.	ing – i		3	3	6.82	44	100.0	
							Frequency	Missing	= 1128	

ı		1	I			,	Н					
	ABD_PAIN	Frequency	Percent	Cumulative Frequency	Cumulative Percent		Ш	ABD_PAIN_A	Frequency	Percent	Cumulative Frequency	Cumulative Percent
	1	1 154	13.15	154	13.15		Ш		1019			
l .	2	1017	86.85	1171	100.00		Ш	0	9	5.88	9	5.88
l .							Ш	1	90	58.82	99	64.71
l .		Frogue	onay Miss	ing - 1			Ш	2	40	26.14	139	90.85
	Frequency Missing = 1							3	14	9.15	153	100.00
									Frequenc	y Missing	g = 1019	
									-			
B15	heaviness or	dullness in t	the pelvic	area?	Yes	S No	Ш	0	1		2	3
					•			1		•		

	DULL_PELVIC	Frequency	Percent	Cumulative Frequency	Cumulative Percent		ľ	DULL_PELV_A	Frequency	Percent	Cumulative Frequency	Cumulative Percent
	•	1	•	•	•		ı				1 1	
	1	114	9.74	114	9.74		ı	•	1059	•	•	•
	2	1057	90.26	1171	100.00		ı	0	17	15.04	17	15.04
							ı	1	69	61.06	86	76.11
		Eroguere	Missin	~ _ 1			ı	2	20	17.70	106	93.81
	Frequency Missing = 1							3	7	6.19	113	100.00
	3 7 6.19 113 100.00  Frequency Missing = 1059											
B16	a feeling of bul	ging or prot	rusion in t	he vaginal ar	rea? Yes	No 2		0	1		2	3

PROT_FEEL	Frequency	Percent	Cumulative Frequency	Cumulative Percent
1	78	6.66	78	6.66
2	1094	93.34	1172	100.00



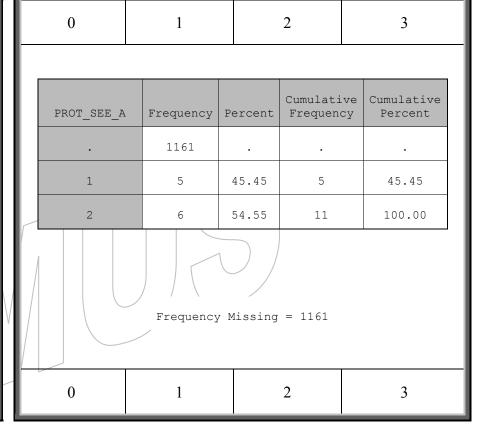


PROT_SEE	Frequency	Percent	Cumulative Frequency	Cumulativ Percent
•	4	•	•	•
1	11	0.94	11	0.94
2	1157	99.06	1168	100.00

B17. ...bulging or protrusion you can see in the vaginal area?

B18. ...pelvic discomfort when standing or physically

exerting yourself?



F327 codebook Page 4 of 6

Yes

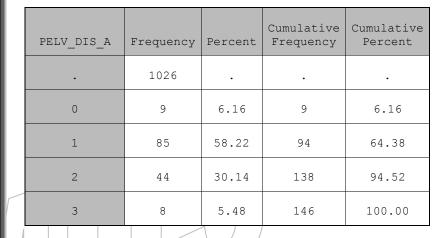
Yes

No

No

2

PELV_DIS	Frequency	Percent	Cumulative Frequency	Cumulative Percent
1	147	12.54	147	12.54
2	1025	87.46	1172	100.00



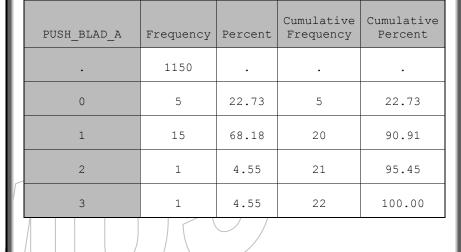


Frequency Missing = 1026

B19. Do you have to push on the vagina or perineum to	empty Yes	No
your bladder?	1	2

0	1	2	3

PUSH_BLAD	Frequency	Percent	Cumulative Frequency	Cumulative Percent
1	23	1.96	23	1.96
2	1149	98.04	1172	100.00



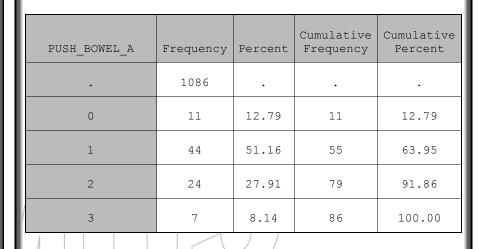
Frequency Missing = 1150

0	1	2	3

B20. Do you have to push on the vagina or perineum to have a bowel movement?

No
2

PUSH_BOWEL	Frequency	Percent	Cumulative Frequency	Cumulative Percent
1	87	7.42	87	7.42
2	1085	92.58	1172	100.00





B21. Do you experience any **other** symptoms related to accidental urine loss or prolapse?

YES...... 1

NO....... 2 **→ SKIP TO B22** 

			Cumulative	Cumulative
OTH_SYMP	Frequency	Percent	Frequency	Percent
	1			•
1	59	5.04	59	5.04
2	1112	94.96	1171	100.00

Frequency Missing = 1

B21a. If yes, what is it (are they)?

B22. Please go back and review all of the symptoms in Section B above, items B1 – 21, and write below the one symptom that bothers you the most. For this item, please list **one** symptom only.

